Should Issuers Be Required to Improve their Climate-related Financial Disclosures?

Alexander Dyck

Manulife Financial Chair in Financial Services

Rotman School of Management, University of Toronto

Director, Capital Markets Institute

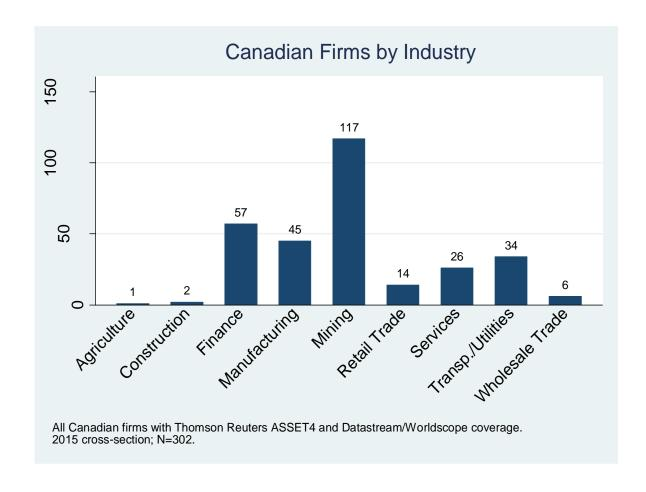
November 2017



What is the Environmental Performance of Canadian issuers?

To measure
 Environmental
 Performance use what
 the capital markets use –
 'E score'

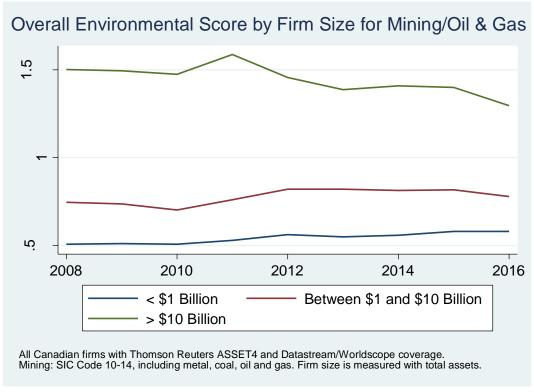
 Report this for Canadian firms and compare it against a global Benchmark



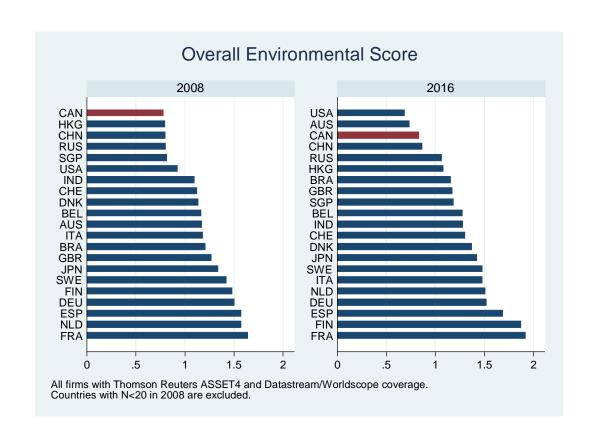
For more details, see Alexander Dyck and Lukas Roth, "Backgrounder: Environmental Performance of Canadian Firms"

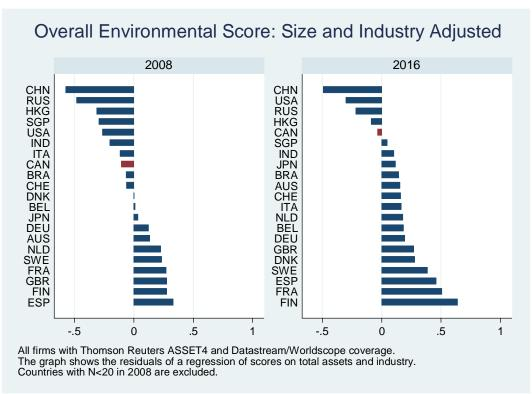
In Canada, Industry and Size drive E scores



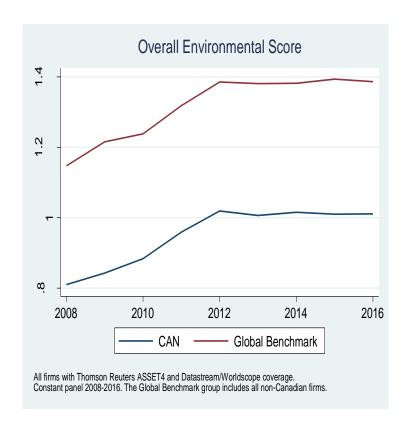


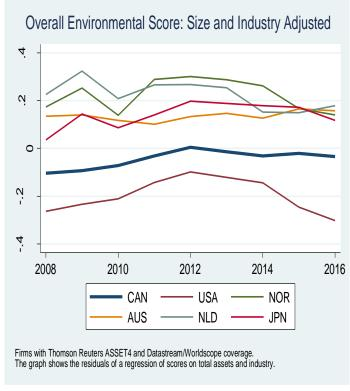
Canadian issuers near bottom vs. global comparison

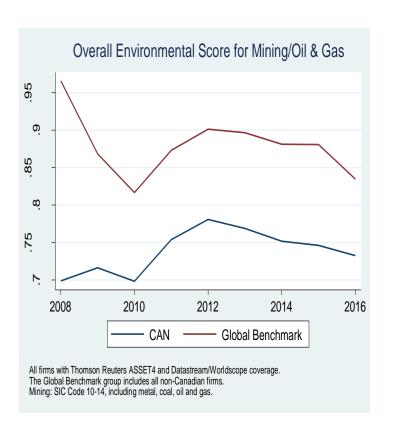




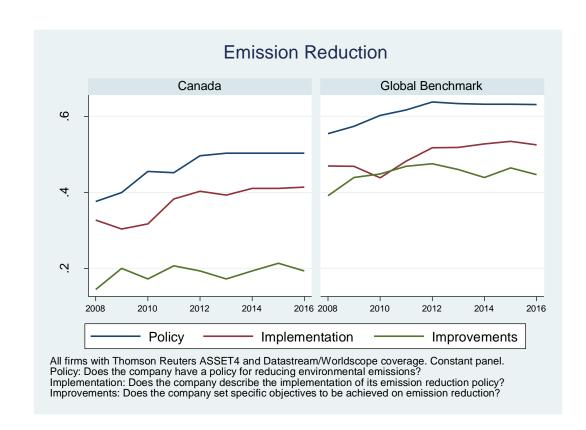
Despite improvements, below global peers

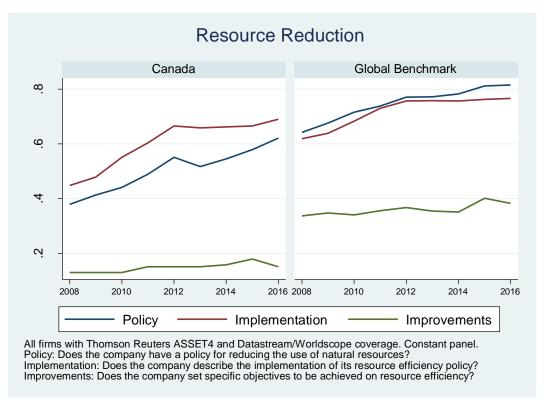






Similar under-performance compared to global sample in climate-related disclosures





Why do we observe these trends in Environmental Performance?

• Is this happening because **investors** are asking firms to make these changes?

Are investors motivated by financial or other reasons?

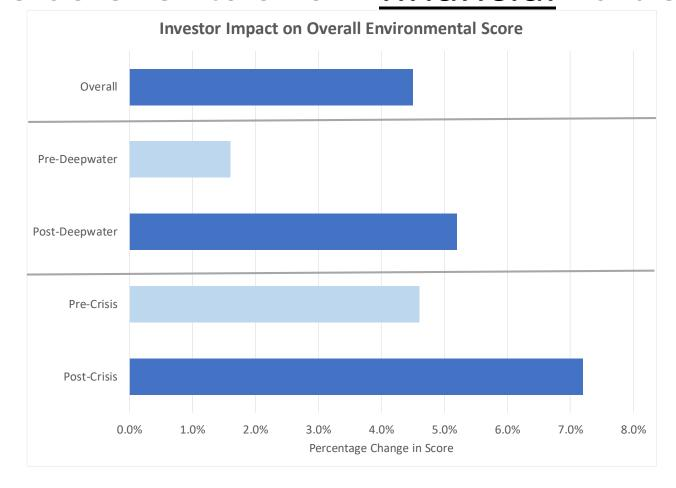
E scores are improving because <u>institutional</u> <u>investors</u> are asking for it Growing over time as events show <u>financial</u> value

\$61.6 billion



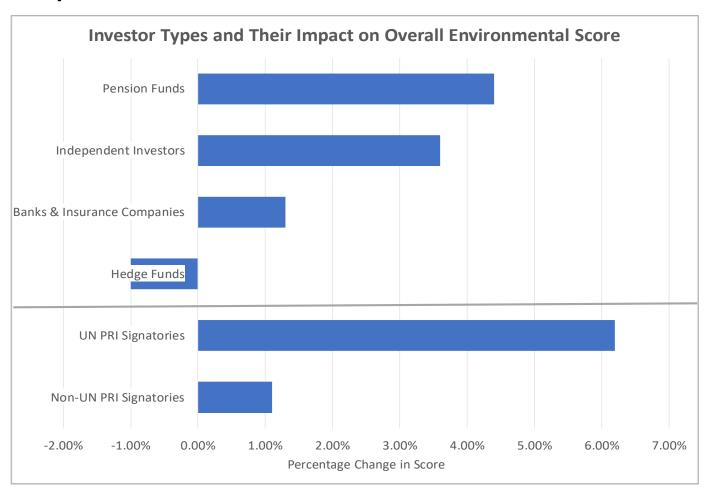
High E firms did better during crisis



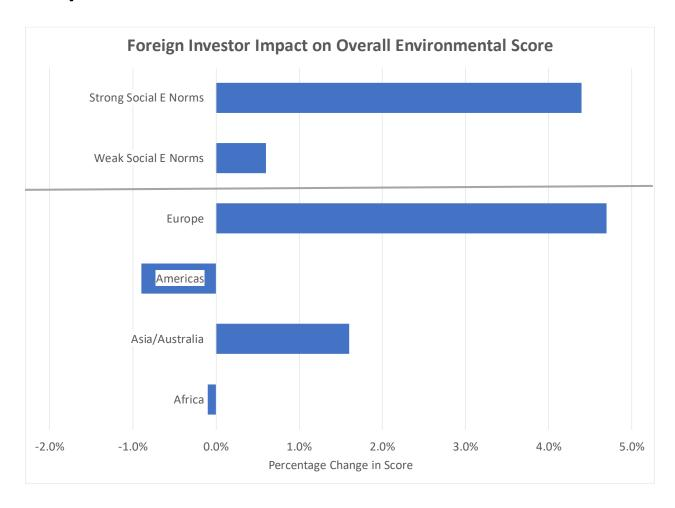


Not all investors push equally hard for more Environmental performance

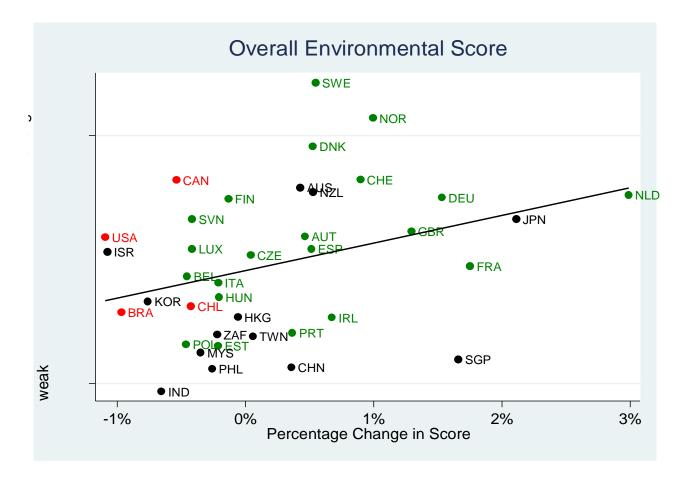
- Long-horizon pension plans push most
- Short-horizon hedge funds least
- Investors that commit (UNPRI) have biggest impact



Also a role for **social factors** in strength of push for improved E scores



One reason for Canadian issuer weak performance, Canadian investors much weaker push



Takeaways?

- There is a gap between Canadian issuers and their global peers (who despite higher disclosure/performance remain viable).
- Trends of improvement. But no evidence gap is shrinking.
- Industry focus and size of Canadian issuers do not explain under-performance

- Private solution is working.
 Investors, recognizing materiality of E performance are demanding more, and firms are responding.
- But, we also find big variation across firms, investors and countries. Relying on investors will mean road slower and more variable, and market adaptations are imperfect.

Climate Change Emission Data show some limits to voluntary reporting, and market efforts to address

 Only half of Thomson Reuters report CO2 emission data Our patented models are fully transparent providing you with an estimated value when a reported value is not available.

The Carbon Data & Estimate model is structured around four steps.

Each model returns one value (reported or estimated). In the listing that follows we use one of the following four numbers:

- Reported: If available, we provide the reported CO2 Emissions data from the companyl. If there is available carbon emission data reported by the company then the model stops there.
- 2. CO2 Model.
- Energy Model.
- 4. Median Model.