February 2021 LongView The North West Company Inc. Corporate Board Report The David and Sharon Johnston Centre for Corporate Governance Rotman Here's where it changes. Innovation

### **Preface:**

### Outside the Box

Welcome to LongView. Your customized report on *The North West Company Inc.'s* corporate governance disclosure, process and structure.

Over the past 20 years, our researchers have learned that while there is likely no single best practice, good governance is a critical part of long-term, sustainable value creation. LongView is an evolution in governance reporting, enabling you to compare elements of *The North West Company Inc.* 's governance to other issuers at a glance, while moving away from the Johnston Centre's previous judgment-based approach. The Johnston Centre has developed LongView reports for every issuer (207) on the S&P/TSX Composite Index (TSX Index).

Access reports on other issuers at <a href="https://www.rotman.utoronto.ca/Johnston">www.rotman.utoronto.ca/Johnston</a>.

#### The North West Company Inc. (NWC)

### **Corporate Profile**

Industry:	Market Cap:	TSX Index Market Cap Rank:	Region:	Fiscal Year End:
Consumer Staples	\$1.6 billion	182 / 207	Manitoba, Canada	1/31

**NWC Ownership Type:** Widely-Held

\*\$4.75B is the median market capitalization as of January 21, 2021 among our sample of 207 TSX Index companies

Ownership Type Breakdown:	<b>78%</b>	10%	<b>12%</b>
	Widely-Held	Controlled: Single-Class	Controlled: Dual-Class
2020 TSX Index	No shareholder or entity holds shares with at least 30% voting control of the corporation.	A shareholder or a block of related shareholders controls at least 30% of all votes.	At least 30% of all votes are controlled by a shareholder or a block of related shareholders using a share class with superior voting rights.

# Board Composition

Boards require the right people with an array of skills and perspectives to advise and oversee the organization. This section provides a snapshot of the salient features of *The North West Company Inc.* board's composition–size, independence, committee independence, demographics and director tenure–as it compares to other issuers across the TSX Index.

#### **Board Size**

Comparisons

NUMC	TSX	Consumer	\A(\)
NWC	_ Index	Staples	Widely-Held
12	9.7 avg	11.0 avg	9.5 avg

#### **Highlights:**

**Board Renewal Practices** 

The Johnston Centre tracks several variables on board renewal. Below you'll find what we learned about The North West Company Inc.'s renewal policies and the adoption of renewal policies across the TSX Index:

Does NWC have a director term limit?

No

29.0% TSX Index Adoption

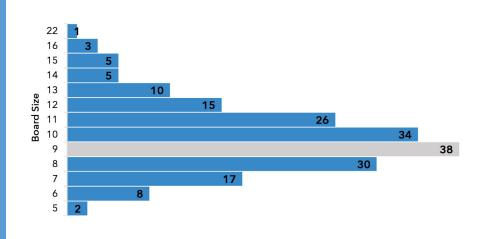
Does NWC have a director retirement age limit?

Yes

37.2% TSX Index Adoption

#### **Board Size Distribution**

TSX Index in 2020



#### **Board Demographic**

**Composition Comparisons** 

Category	NWC	TSX Index	<b>Consumer Staples</b>	Widely-Held
Percentage (number) of Women*	33.3% (4)	28.8%	31.8%	28.4%
Percentage (number) of Aborigina				_
Peoples or Visible Minorities*	16.6% (2)	5.1%	5.4%	4.2%
Average Age	60.6	61.9	61.0	62.1
Average Tenure	10.0	7.4	8.7	6.9
*Peer Group numbers are averages.				

# **Board**

# Independence

There are a multitude of definitions and guidelines around director independence, which can make it difficult to meet everybody's expectations. The Johnston Centre understands that independence involves much more than can be measured on paper. We do, however, gather many variables related to the various relationships that directors might have to a company.

In this section, we summarize what we know about the independence of the *The North West Company Inc.* board and provide comparisons to other companies on the TSX Index.

#### The North West Company Inc.

**Board Independence** 

Independent directors: 11 / 12 (91.6%)

<u>CEO/Chair Roles Split:</u> Yes - Independent Chair

<u>Lead Director:</u>

No

Audit Committee: 8/8 (100%) Independent

Human Resources
Committee:

6/6 (100%) Independent

Nominating Committee: 6/6 (100%) Independent

#### **Types of Material Relationships**

on TSX Index Boards

Business with the Corporation

21.7% of issuers have board members that are lawyers or other professionals retained by the company, or owners/executives that control a third-party entity engaged in business with the company.

Related Party Executives

15.9% of issuers have an executive from a parent/subsidiary/sister company on the board.

**Executives of the Company** 

**13.5%** of issuers have more than one company executive on the board.

Family Ties

12.1% of issuers are considered family enterprises, with at least one generation of family succession and family members on the board.

#### **Board Independence**

**Comparisons** 

Peer Group	Average Board Independence	•	Companies with a Lead Director if Chair is Non-Independent
TSX Index	81.1%	66.2%	85.7%
Consumer Staples	82.2%	54.5%	100.0%
Widely-Held	84.0%	77.0%	89.2%

#### Committee Independence

Comparisons

Peer Group	Audit Committee	Human Resourd Committee	es Governance Committee	Nominating Committee
TSX Index	99.5%	91.8%	87.9%	89.9%
Consumer Staples	100%	100%	100%	100%
Widely-Held	100%	98.7%	95.6%	97.5%

### Board

# Compensation

This section provides a snapshot of the *The North West Company Inc.* board's compensation–features, total cost, and pay breakdown–compared against other TSX Index peer groups.

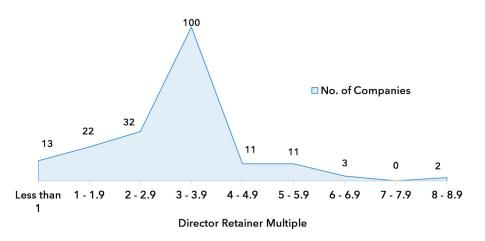
#### Comparisons:

2019 Average Pay per Director



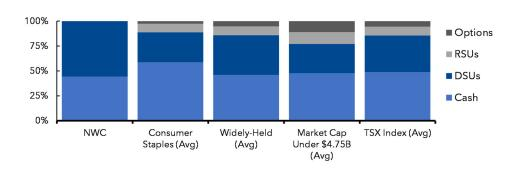
#### TSX Index: Prevalence of Director Share Ownership

**Guidelines as a Multiple of Total Retainer** 



#### Comparisons:

Compensation Breakdown Per Director in 2019



#### The North West Company Inc.

**Board Compensation Info** 

2019 Average Compensation per Director:	\$120,250
Director Share Ownership Requirement*:	2.8x
2019 Total Board	
Compensation :	\$1,443,000
*Multiple of total retainer incl. cash and equity	

#### **Highlights:**

#### **Board Compensation**

The Johnston Centre tracks the adoption and disclosure of several corporate governance parameters related to how corporate boards are paid. Below you'll find what we learned about The North West Company Inc. and adoption rate among Consumer Staples peers (Industry).

<b>Are NWC Directors Required To</b>	
Hold Shares?	

89.2% Industry Adoption.

### Does NWC Pay Committee Fees?

73% Industry Adoption.

# **Does NWC Pay Board Meeting Fees?**

9% Industry Adoption.

# Do NWC Directors Receive Options?

9% Industry Adoption.

Νo

Yes

Yes

Yes

### **CEO**

# Compensation

CEO compensation is a key responsibility of the board. Every public board makes different decisions about CEO pay, often motivated by several considerations: recruitment and retention, resource allocation, shareholder concerns, company value and performance, and peer compensation. This section provides a snapshot of the *The North West Company Inc.* 2019 CEO compensation and characterizes overall pay according to the largest component: cash or equity. Compensation features and breakdown of pay are compared against TSX Index peers.

#### The North West Company Inc.

**CEO Compensation Info & Comparisons** 

CEO Total Pay:	CEO Pay Type:	
\$4,791,011	Equity Focused	
Market Con Under \$4.750	Canauman Stanlas	

Market Cap Under \$4.75B CEO Pay Median:

\$2,941,812

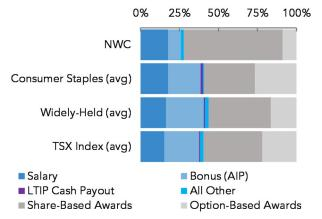
Consumer Staples
CEO Pay Median:

\$4,791,011

#### **CEO Pay Types: TSX Index in 2019**

Cash Focused CEO Pay	Balanced CEO Pay	Equity Focused CEO Pay
37% of issuers: Cash makes up at least 60% of the CEO's compensation excluding pension.	19% of issuers: Neither cash nor equity make up at least 60% of the CEO's compensation excluding pension.	43% of issuers: Equity awards make up at least 60% of the CEO's compensation excluding pension.

#### Comparison: CEO Pay Breakdown in 2019



# Highlights: TSX Index CEO Pay

The Johnston Centre tracked several parameters on the compensation governance of TSX Index companies in 2020. Below we compare *The North West Company Inc.* to other companies in the Consumer Staples sector (Industry).

Does relative corporate financial performance affect the CEO's bonus at NWC?

0% Industry adoption.

Does NWC disclose bonus metrics linking the CEO's bonus to corporate financial performance?

100% Industry adoption.

Does NWC disclose the weight given to each financial metric affecting the CEO's bonus payout?

100% Industry adoption.

Can NWC's CEO receive no bonus for not meeting targets under the plan?

100% Industry adoption.

Does the NWC CEO receive equity awards with performance hurdles that consider relative corporate financial performance?

81% Industry adoption.

Does NWC disclose a claw-back policy that enables the Board to recoup for reasons that do not require a financial restatement?

Yes

No

Yes

Yes

Yes

Yes

45% Industry adoption.

# **Disclosure**

# **Examples**

In this section, we highlight several areas where companies are less likely to earn maximum points in *The Globe and Mail's* annual corporate board ranking "Board Games". In each area, we indicate the 2020 result for *The North West Company Inc.* and offer examples of disclosure that meet the criteria for each question, which can be used as optional guides.

#### **Board Games Questions with Low Adoption Rates**

Board Games Question #	NWC Score	TSX Index with max score (%)	References to Examples of Disclosure
7. b) Does the company describe how it considers the representation of women for the board of directors?	1/2	49%	Intact Financial Corp earns full marks, because its circular discloses a board gender diversity policy that includes a target for the representation of women, and shows how the board has surpassed the target.  Reference: Intact Financial Corporation. (2020). Management Information Circular, 60. Retrieved from http://www.intactfc.com/English/investors/financial-reports-and-filings/default.aspx
8. Has the company addressed diversity on its board in areas other than gender?	1/2	2%	Cameco Corp earns full marks, because its circular discloses a diversity policy that requires at least one board member to identify as Indigenous and explains how the requirement has been met.  Reference: Cameco Corporation. (2020). Management Information Circular, 29. Retrieved from https://www.cameco.com/media/media-library/documents/management-proxy-circular
9. Does the board have a system to evaluate its performance?	3/3	59%	Canadian Tire Corp earns full marks, because its circular discloses how board and individual director peer assessments are conducted. Reference: Canadian Tire Corporation. (2020). Management Information Circular, 27-28. Retrieved from https://corp.canadiantire.ca/English/investors/financials-reporting/annual-disclosures/default.aspx
25. Does the company disclose it has a provision to 'claw back' bonus payments to the CEO if wrongdoing is discovered?	2/2	35%	ATCO Ltd earns full marks, because its circular discloses that directors have the discretion to recoup bonus payments if they discover wrongdoing. Several activities constitute wrongdoing, and financial restatement is not required.  Reference: ATCO Ltd. (2020). Management Information Circular, 41. Retrieved from www.atco.com/en-ca/about-us/investors/documents-filings.html
33. Does the company describe how it deals with related-party transactions?	0/2	14%	Ritchie Bros. Auctioneers Inc earns full marks, because its circular discloses the board committee responsible for reviewing related-party transactions, which parties are considered related, and the criteria used to evaluate related-party transactions.  Reference: Ritchie Bros. Auctioneers Incorporated. (2020).  Management Information Circular, 38. Retrieved from https://investor.ritchiebros.com/financials/sec-filings/default.aspx

# Our Donors

The David & Sharon Johnston Centre for Corporate Governance Innovation at the Rotman School relies on the financial support of its sponsors to fund events and research. We would like to thank the following sponsors for their generous support.

#### **Founding Partners**

The Rogers Foundation ATCO Limited KPMG LLP Anonymous

#### **Founding Supporters**

Great-West Life Assurance Company Mackenzie Investments Power Corporation of Canada

#### **Partners**

Brendan Calder
Canadian Tire Corporation Ltd.
Langar Foundation in honour of Dr. Gail Regan
Robert McEwen
The Bay Tree Foundation
The Jay and Barbara Hennick Family Foundation
The Ralph M. Barford Foundation
Viewpoint Foundation



Rotman School of Management 105 St. George Street, Toronto Ontario, Canada M5S 3E6 t 416-978-4930 E matt.fullbrook@rotman.utoronto.ca